

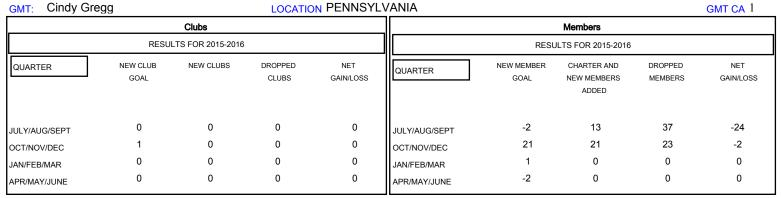
MONTHLY MEMBERSHIP PROGRESS REPORT

District 14 G

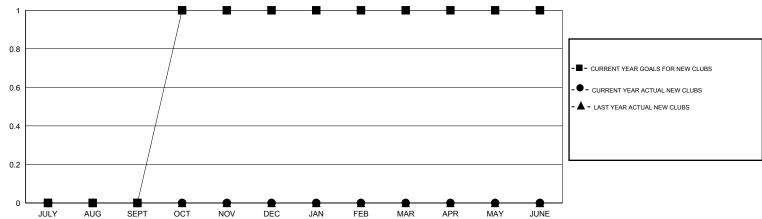
Results as of: 11/30/2015

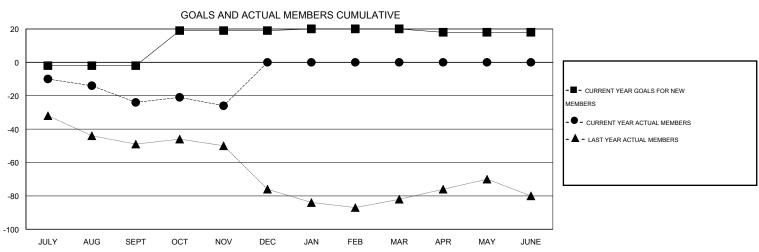
LOCATION PENNSYLVANIA

	ΙT		



GOALS AND ACTUAL NEW CLUBS CUMULATIVE





DROPPED CLUBS: 0 DROPPED MEMBERS		23 CLUBS OF 59 ADDED 1 OR MORE NEW MEMBERS	GENDER DISTRIBUTION MALE 1,355 (80.04%) FEMALE 338 (19.96%)		
DECEASED CLUB CANCELLED OTHER TOTAL	14 0 46 60	CLICK HERE FOR HEALTH ASSESSMENT DATA	FAMILY UNIT MEMBERS HEAD OF HOUSEHOLD NON-HEAD OF HOUSEHOL	D	320 156 164